

CAMBRIDGESHIRE ZONE YOUR FIRST TICKET FROM US – RECEIVING A QUOTATION

1. Direct web link: https://railplus.greateranglia.co.uk/cambridgeshire-green-initiative.html

Click Cambridgeshire Zone on the top menu

Flexi Seasons Academic Pass Season Direct Residential Offers Community Partnerships Season Renewals

8

Cambridgeshire Zone

You will be taken to the Cambridgeshire Zone page. Scroll down and you will see 2 products.

2. Click on the 'FIRST QUOTATION' product







Cambridgeshire Zone Season Renewal

More Information



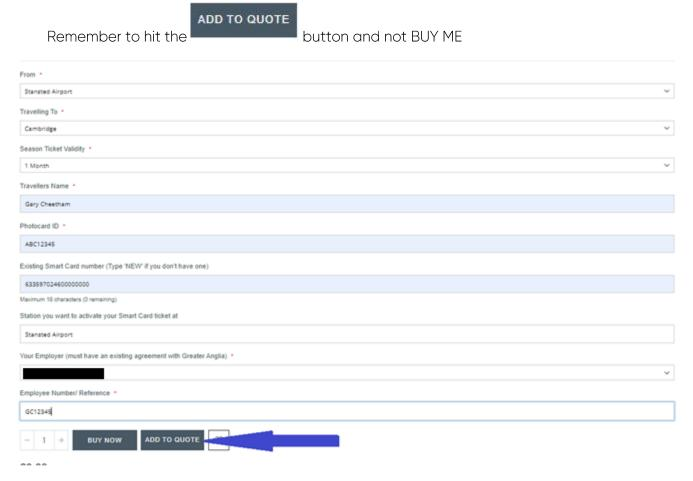






3. Instructions on what to do are at the top of this page. You can also click on links for information about Photocard ID's and how to activate tickets that will subsequently be sent to your Smart Card remotely.

Complete all the fields further down the screen.



You will be taken to the quote screen.

4. Click







5. Enter your login details, or if this is your first time using, Click

CREATE AN ACCOUNT

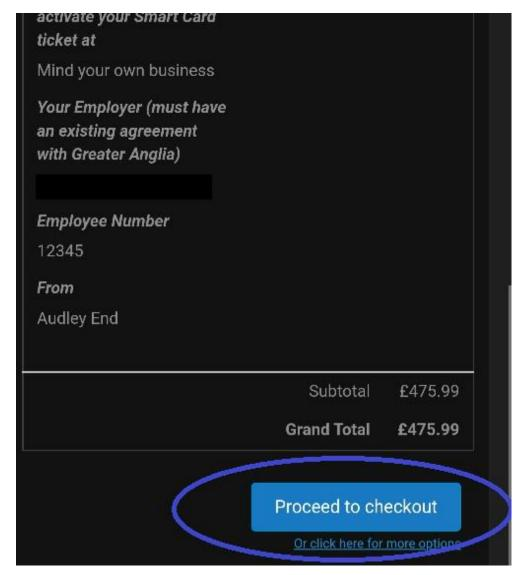
6. Once signed in, all of the ticket details will show on the left of the screen.

Simply hit

You request will make its way to our Business Travel Team who will enter a price and send it to your email. This will show the full price of the ticket.

In your email:

7. Click on Proceed to Checkout



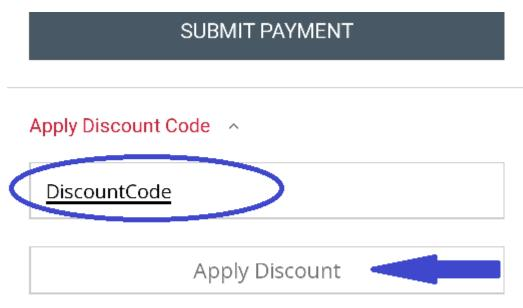






Select your shipping method. If you already have a Smart card, click Upload to Smart Card, otherwise choose Free Shipping – 3-5 working days.

8. Before you pay, scroll down and add your Discount Code then hit Apply Discount. You will have received this from your employer.



Your discount will be applied and show you the lower price.

9. Click the Agree terms box, enter your payment details and click Submit Payment.

When your payment goes through you will receive an Order Confirmation email.

Business Travel will then fulfil your order and you will be notified when it's on it's way or has been uploaded to your Smart Card for activation.



